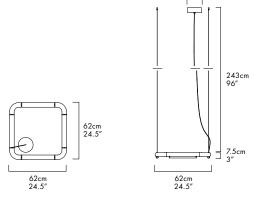
# PIPELINE CM5 - PENDANT

#### CAINE HEINTZMAN / 2013







# **DESCRIPTION**

The Pipeline series begins with a linear LED light, elegant in its simplicity; however what sets it apart is the ability to expand the scale of the fixture by multiplying the modular pendant, creating an infinite range of tailored lights.

### **MATERIALS**

- Aluminum Body
- Cast Acrylic

# **MANUFACTURED**

Canada

#### **DIMENSIONS**

62 x 62 x 7.5cm / 24.5" x 24.5" x 3"

## **ELECTRICAL**

- 20W LED
- 47,000 hour Lifetime
- 90+ CRI
- Input Voltage 100-240V + 277V
- Integral 24V DC power supply included
- Dimming Options: MLV, 0-10, Dali

#### **COLOUR TEMPERATURE**


2700K	3000K	3500K	4100K
WARM			COOL

#### **CERTIFICATIONS**






# **STANDARD FINISHES**



15.25cm

# **DECORATIVE FINISHES**





SERIES	SIZE	TYPE	BODY FINISH	END CAP/ JOINER/ELBOW	ССТ	PS	VOLTAGE IN
PIP C	CM5	Р	BK (BLACK)	BK (BLACK)	27 (2700K)*	☐ MLV*	<u> </u>
			WH (WHITE)	WH (WHITE)	30 (3000K)	010	230
			RA (BRUSHED)	BR (BRASS)	35 (3500K)	DAL	277
			CP (COPPER)	41 (4100K*)			
			BR (BRASS)				
			CP (COPPER)				

\*STANDARD STOCK FOR 120V

